
One Touch Cavity Release System

Spring loaded cavity door retrieving system





One Touch Cavity Release System

The One Touch Cavity Release System is a neat alternative to edge of door hardware for retrieving doors from cavity pockets.

The system works by loading a spring mechanism when opening the door (specifically the last 15mm). Once the spring is charged, simply push on the door edge to release the spring catch and the door is propelled up to 100mm from the pocket. Finish your flush, concealed cavity door and eliminate door hardware with the One Touch Cavity Release System.

Note: Glazed doors require available depth of 120mm.

Features & Benefits

Easy to Fit

Fast and simple installation

Versitile

Use with new or existing timber doors

Durable

Long life in service

Fit & Forget

No maintenance required

Concealed

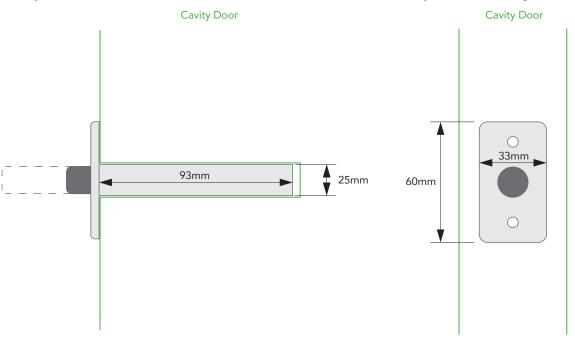
No edge hardware needed

One Touch Cavity Release System Detail

For more information visit www.adxdepot.com.au

Cavity Door Face Profile

Cavity Door Back Edge Profile














Installation Instructions

What you need: 1x One Touch Cavity Release System, 2x Screws (supplied), Drill, 25mm Speed Bore Bit, Tape Measure

Step 1	Step 2	Step 3
On the back edge of the door, measure 1200mm up from the bottom of the door and mark this at the centre.	Using a 25mm speed bore bit, drill a hole to a depth of 100mm.	Firmly push the Cavity Release System into the drilled hole and secure with the two screws supplied.

www.adxdepot.com.au 3



One Touch Cavity Release System

For more information & to buy online visit **www.adxdepot.com.au**

